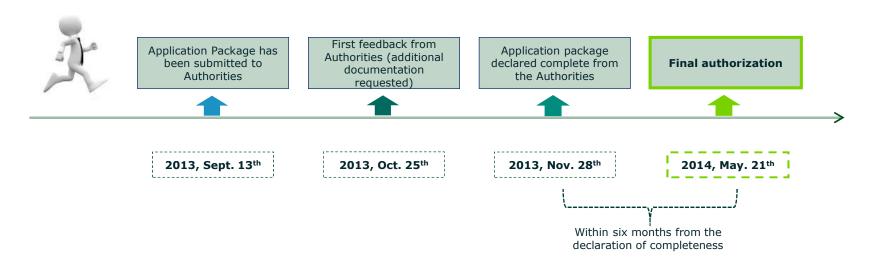


Authorization under EMIR



The authorization was obtained with the unanimous opinion of the College of Regulators on full compliance by Euronext Clearing of the EMIR requirements to operate as a CCP



Summary

- **Risks in CCPs**
- Margins
- Default Funds
- **▶** Interoperability arrangement



Risk in CCPs (1/2)

Risk	Definition
Credit Risk	The risk that a counterparty, whether a participant or other entity, will be unable to meet fully its financial obligations when due, or at any time in the future
- Principal Risk	The risk that a counterparty will lose the full value involved in a transaction, for example, the risk that a seller of a financial asset will irrevocably deliver the asset, but not receive payment
- Replacement Cost Risk	The risk of loss of unrealized gains on unsettled transactions with a counterparty. The resulting exposure is the cost of replacing the original transaction at current market prices
Liquidity Risk	The risk that a counterparty, whether a participant or other entity, will have insufficient funds to meet its financial obligations as and when expected, although it may be able to do so in the future
Custody Risk	The risk of loss on assets held in custody in the event of a custodian's (or subcustodian's) insolvency, negligence, fraud, poor administration, or inadequate recordkeeping
Investment Risk	The risk of loss faced by a Financial Market Infrastructure when it invests its own or its participants' resources, such as collateral



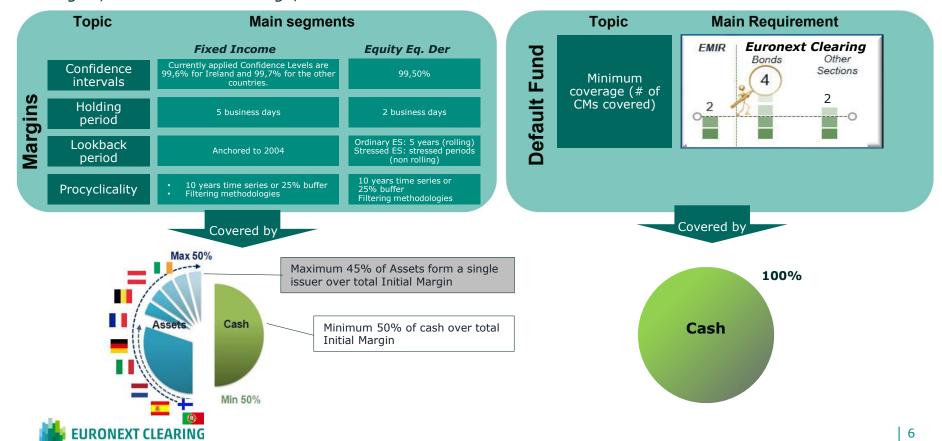
Risk in CCPs (2/2)

Risk	Definition
Legal Risk	The risk of the unexpected application of a law or regulation, usually resulting in a loss
Operational Risk	The risk that deficiencies in information systems or internal processes, human errors, management failures, or disruptions from external events will result in the reduction, deterioration, or breakdown of services provided by an FMI
General Business Risk	Any potential impairment of the FMI's financial position (as a business concern) as a consequence of a decline in its revenues or an increase in its expenses, such that expenses exceed revenues and result in a loss that must be charged against capital
Systemic Risk	The risk that the inability of one or more participants to perform as expected will cause other participants to be unable to meet their obligations when due
Wrong Way Risk	The wrong-way risk arises when the exposure to a counterparty increases together with the risk of the counterparty's default.
Concentration Risk	Concentration risk is the potential for a loss in value of an investment portfolio or a financial institution when an individual or group of exposures move together in an unfavorable direction

(CPSS-IOSCO Principles for Financial Markets Infrastructures 2012)



Prudential requirements Margins, Default Fund coverage, Collateral



Initial Margins

Initial Margins are calculated using leading practices Risk Based Margining Methodologies:

Historical prices and yield curve analysis:

- ✓ Higher Confidence Level than the minimum regulatory requirements
- ✓ Time Horizon: 2-5 days (the time to manage the insolvency)
- ✓ Long Term Price Historical Analyses (more than 20 years)

Soundness and robustness of the model strongly proven during recent crises



Margins: Overview of methodologies

	Model Type	Distributional assumptions	Confidence levels	Lookback periods	Holding periods	P&L methodology
Equity and Equity derivatives section: EXM (shares, warrant, convertible bonds) MIV (closed-end fund, investment companies, REIC) , ETFplus (ETF, ETC)	Historical VaR Based Analysis	Real distribution of prices variations is considered.	99,5% confidence level	Look back periods: 5 years + stressed periods	2-days holding period.	Full valuation
Bond Section Italian, Spanish, Ireland and Portuguese Government Bonds	FIRE (Fixed Income Risk Engine) Historical VaR Based Analysis	Real distribution of yield variations is considered.	Confidence Levels are defined by applying an internal model, namely "Sovereign Risk Framework" (SRF). Currently applied Confidence Levels are 99,6% for Ireland and 99,7% for the other countries.	Look back period is equal to the whole available time series starting from 2004.	Holding Period 5 days for all the sovereign countries.	Cashflow valuation
Bond Section Corporate Bonds and Government Bonds of different countries	MVP (Method for Portfolio Valuation) Industry Standard Scenario Based Analysis	The most conservative result obtained by assuming normal distribution and real distribution of yield variations is considered.	Ranging from 99% to 99,99%, depending on the Rating of the Europe financial/non-financial curves.	Look back periods ranging from 6 months to 10 years.	Ranging from 1 to 5 days.	Full valuation



Procyclicality

ESMA requirements

Regulatory framework	Requirement
Procyclicality (ESMA art. 28)	One of the following options: 1. Look-back period of at least 10 years; or 2. Margin buffer of 25%; or 3. 25% weight to stressed observation

high volatility

Equity&EquityDer

- Minimum 10 years LBP always applied where available
- 25% buffer applied for new instruments

Bond

high volatility

TIME

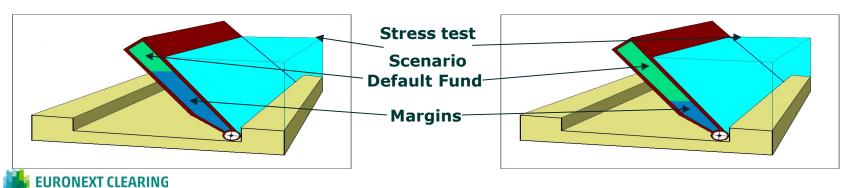
- Long time series (from 2004)
- Filtering approach based on EWMA λ methodologies
- Increasing weight applied to extreme observations in computing portfolio PnLs



INITIAL MARGINS

Default Funds

- The size of the Default Funds is gauged on Stress Tests results
- The Default Funds cover the losses in excess of margins for the pertinent market segment (i.e. equity cash & derivatives vs. bonds) in case of catastrophic events
- Two separate Default Funds
 - Equity/Derivatives
 - Bonds
- Members contribute on a pro-rata basis
- The contribution to the Default Fund of each Member is adjusted on a monthly basis and is proportional to the average initial margin paid in the previous month
- Lines of Defense (Margins, Default Funds, etc) should not be seen in isolation, but to the contrary, they should be seen as different facets of the same entity



10

Stress Test Scenarios

Equity – Equity derivatives section

Equity Section

It is assumed that each security has a downside / upside variation equal to the worst between the following events:

Price Hypothesis	Downside / Double Volatility	Downside / Half Volatility	Upside / Double Volatility	Upside / Half Volatility	Real-life sign price change / Double Volatility	Real-life sign price change / Half volatility	Extra Stress
a.		Largest 1d, 2d, 3d price variation occurred over the whole available time series					
b.		1.20 the value of the «Applicable Margin Interval»					
C.	4 times the standard deviation						
d.	n.a. F			The shares of the two most exposed banking groups in the Downside Price Variation / Double volatility Scenario have a downside price variation equal to 90%			
Sign Hypothesis	-Dec	crease	Incre	ease	Real I	ife sign	Decrease

Equity Derivatives SectionIt is assumed that each security has a downside / upside variation equal to the worst between the following events:

Hypothesis	Downside / Double Volatility	Downside / Half Volatility	Upside / Double Volatility	Upside / Half Volatility	Real-life sign price change / Double Volatility	Real-life sign price change / Half volatility	Extra Stress
a. Futures, FTMIB Index, SSDF			one	e-to-one price variation	on with their underly	ring	
b. Equity Options prices and FTMIB Index Options	and double the	using stressed underlying price and half the	and double the	Recalculated using stressed underlying price and half the implied volatility	Recalculated using stressed underlying price and double the implied volatility	Recalculated using stressed underlying price and half the implied volatility	Recalculated using stressed underlying price and double the implied volatility



Stress Test Scenarios

Fixed Income Section

Yield Increase and Decrease scenarios

It is assumed a increase / decrease of the Italian yield curve and Eurozone yield curve:

Hypothesis	Yield Increase/Decrease
a. Fixed rate bonds (BTP), CTZ (Zero-coupon securities), Treasury bills (BOT)	- Largest between the largest upside and downside, one-day, two-days, three-days, four-days and five-days yield variations - Yield Variations resulting of the linear interpolation of the largest variation for the previous and next vertices to the duration of the bond
 b. Inflation Indexed Bonds (BTPi and BTP Italia), Floating Rate Bonds (CCT), Corporate Bonds 	1,20 the size of the Margin Interval

Steepening and Flattening scenarios

It is assumed a non-parallel shift of the Italian yield curve and Eurozone yield curve:

Steepening	Flattening		
+/-n basis point on the vertex "x" and +/-m basis point on the vertex "y"	+/-n basis point on the vertex "x" and +/-m basis point on the vertex "y"		
(ITGOV3YZ DELTA: 1,00% - ITGOV10YZ DELTA: 1,98%)	(ITGOV5YZ DELTA: 1,69% - ITGOV10YZ DELTA: 1,32%)		



Risk Management Test

Determining the Default Fund for each Section

At least the first 2 most exposed participants definition of a set of historical or hypothetical scenarios for each Section

Euronext Clearing policy minimum:

- •"Cover 4"→Bond Section
- •"Cover 2"→Other Sections

Sensitivity test

Assess the adequacy of margining parameters

If a small change in the margin parameters (confidence level or holding period) results in a significant increment in Initial Margin value after sensitivity test, then it means that margin parameters have to be amended such as to produce more robust results.

Back test

Determining the Default Fund for each Section Performed both at instrument level and portfolio level

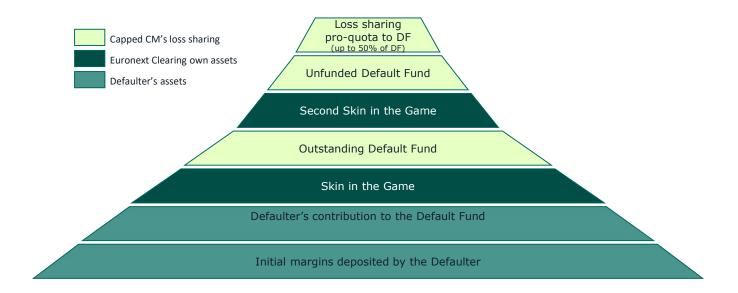
Portfolio level is based on the comparison between the Initial margins and the profits and losses that would apply in case Euronext Clearing was to close out all positions of the portfolio over a hypothesized horizon of n days.

Reverse stress

Determining the Default Fund for each Section Reverse stress testing adopted by Euronext Clearing consists in a reprocessing of the stress tests using a "trial and error" approach up to identify the conditions where available resources are no longer sufficient to cover the Non-Collateralized Exposure of the two most exposed clearing members.



Default Waterfall





Default Procedures

In compliance with Article 61, par. 2 of Commission Delegated Regulation (EU) No 153/2013 (obligation to make available to the public key aspects CCP's default procedures), Euronext Clearing's Rulebook outlines the key aspects of Euronext Clearing Default Management Procedures (see Part B.6 of Euronext Clearing's Rulebook), available on Euronext Clearing website, including:

- the circumstances in which action may be taken
- the scope of the actions which may be taken, including the treatment of both proprietary and client positions, funds and assets
- the mechanisms to address a CCP's obligations to non-defaulting clearing members
- the mechanisms to help address the defaulting clearing member's obligations to its clients

With reference to contractual default (Article B.6.1.1 par.1 letter a), the declaration of default is taken by Euronext Clearing's CEO whereas with respect to default arising from insolvency proceedings (Article B.6.1.1 par. 1 letter b), the declaration of the insolvency proceedings will be carried out be by the competent authority. The consequent actions indicated in the Rulebook are taken by CEO or, in his absence, by the delegated people (as per CEO Delegation of Powers in force) upon advice of the Default Management Committee. Euronext Clearing Top Management is involved in all the default management process. The Service Closure decision can be taken only by the CEO since this action was not delegated.

Additional aspects of treatment of both proprietary and client positions, funds and assets are indicated in the document "Levels of protection associated with the different levels of segregation" available on Euronext Clearing Website.



Investments

- There is strong regulatory guidance on how CCPs mitigate their investment risk through a number of reinforcing mechanisms, among which:
 - CCP shall invest only in cash or highly liquid financial instruments with minimal market and credit risk:
 - Cash balances with central banks
 - Max 5% with commercial banks
 - Highly Liquid Financial Instruments are debt instruments backed by:
 - A Government
 - Central Bank
 - Qualified Supranational Entities
 - Average Time to Maturity < 2yrs
 - Diversification by:
 - Issuer
 - Instruments
 - Own financial resources which are not invested as per above, do not concur to the CCP capital
- Euronext Clearing has access to Central Bank Liquidity
 - EMIR: "In assessing the adequacy of liquidity resources, especially in stress situations, a CCP should take into consideration the risks of obtaining the liquidity by only relying on commercial banks credit lines"



Two CCPs, one Single Virtual Counterparty





Interoperability Model

- > In case of default the service covers all Italian Government bonds traded on:
 - · MTS
 - EuroMTS
 - · BrokerTec cash and repo platforms
- > CCP services jointly provided by Euronext Clearing and LCH.SA through an interoperability model
- > The terms of the Euronext Clearing and LCH.SA agreement (December 2002) established that the two CCPs would set up an integrated Central Counterparty service which would be seen by users as a single service: a "Virtual Single CCP"
- Common Risk Margining principles: No competition on risk grounds with members
- > If the 2 players are members of different CCPs, the 2 CCPs will face each other in acting as Special Clearing Members/Allied/Clearing House
- In case of a member's default, its CCP will guarantee all its obligations without affecting the other CCP and the relative members. Each CCP would be exposed to losses exclusively default of one of its own participant and not in the case of default of a participant of the other CCP: No spillover



Waterfall for LCH.SA Default

Capped CM's loss sharing

Euronext Clearing own assets

Defaulter's assets

Service closure/Cash Settlement

Any remaining losses are allocated to CM pro-rata based on Default Fund contributions

Loss Sharing through reductions of payouts

Dedicated assets of Euronext Clearing

Guarantees deposited by LCH.SA





This publication is for information purposes only and is not a recommendation to engage in investment activities. This publication is provided "as is" without representation or warranty of any kind. Whilst all reasonable care has been taken to ensure the accuracy of the content, Euronext does not guarantee its accuracy or completeness. Euronext will not be held liable for any loss or damages of any nature ensuing from using, trusting or acting on information provided. No information set out or referred to in this publication shall form the basis of any contract. The creation of rights and obligations in respect of financial products that are traded on the exchanges operated by Euronext's subsidiaries shall depend solely on the applicable rules of the market operator. All proprietary rights and interest in or connected with this publication shall vest in Euronext. No part of it may be redistributed or reproduced in any form without the prior written permission of Euronext. Euronext refers to Euronext N.V. and its affiliates. Information regarding trademarks and intellectual property rights of Euronext is located at euronext.com/terms-use
© 2024, Euronext N.V. - All rights reserved.

