## **Euronext ESG Bond Barometer**

Every quarter, the ESG Barometer brings you fresh sustainable finance news, with a specific focus on the ESG debt market. It contains two long exclusive interviews with sustainable leaders, who share their views on the market and explain their sustainable strategy.





## In this edition, Ferrovie dello Stato and

# **Å Energi take the stage.**

#### The usual 25bp coupon step-up for market is showing a much more diversified spectrum of coupon step-ups, with only

Penalties for SLBs are going up

Sustainability-Linked Bonds (SLBs) has lost its supremacy. Following the drastic rise in interest rates

and investors increasingly challenging the ambitiousness and materiality of sustainability-bonds, issuers are now committing to higher potential penalties for these performance-based instruments. In 2022, approximately 70% of SLBs had 25bp coupon step-ups. In 2023, the

now have coupon step-ups that are equal or superior to 50bp. This trend acts as an additional incentive for issuers to achieve their targets, provided that these targets are set in accordance

25% still at 25bp. More than half of SLBs

with ambitious sectoral standards and a robust materiality assessment.



### for the EU Green **Bond Standard** The EU Parliament adopted the final text for the creation of a voluntary European

Final approval

standard for green bonds. The standard is establishing templates for creating and reporting on green bonds, as well as a process for registering verifiers. The EU Green Bond Standard, which is highly demanding due to the necessity of

aligning investable projects with the EU Taxonomy, will act as a gold reference for all green bond issuers. Most importantly, it will prompt issuers to align their green funding operations with a clear transition strategy. As part of the negotiations, the Commission committed to draft a similar regulatory

framework for sustainability-linked bonds within the next three years.

#### In its October report, "Market integrity and greenwashing risks in sustainable finance", ICMA draws a distinction between use-of-proceed bonds (green, social, sustainability) and sustainabilitylinked bonds.

**Greenwashing risks seem** 

to have decreased for SLBs

Whereas the first category does not raise any particular greenwashing concerns in the market, some investors had voiced suspicions about SLBs in 2022, specifically in relation to the ambition of their targets, as well as the materiality of their KPIs and penalties.

ICMA's study finds that 15% of the largest SLB issuers triggered some sort of controversy in 2022 and 2023, but that the trend is clearly declining over time. In addition, recent market feedback

on the quality of SLBs is improving. ICMA reminds us that SBTi-validated targets are a good proxy for ambition, which is aligned with Euronext's initiative to support and promote SBTi-approved ESG bond issuers in a best-in-class section.

Trends & stats

11.20%

6.50%

#### issued in Q3 2023, mostly from Europe (40%) and Asia (28%). Sustainable bonds by type of issuer (Q3 2023)

9.40%

The third quarter of 2023 was relatively sluggish in terms of ESG bond issuances, which is in line with the shrinking of the global bond market over the summer. USD 196bn of ESG bonds were

20.80% 19.70% **32.40%** Financial Corporate Agency



In addition, several issuers are preparing ESG products ahead of the COP 28 in Dubai, especially in the Middle East where sustainable issuances account for approximately 30% of the overall market; a trend similar to other emerging countries (Latin America, Africa). Worldwide, ESG bonds represent a 14% share of the debt market.

**Euronext** Global market **Euronext market share** 

**Evolution of the sustainable bond market (€bn)** 2021 2022 Forecast 2023 300 220 298 911 950 1,100

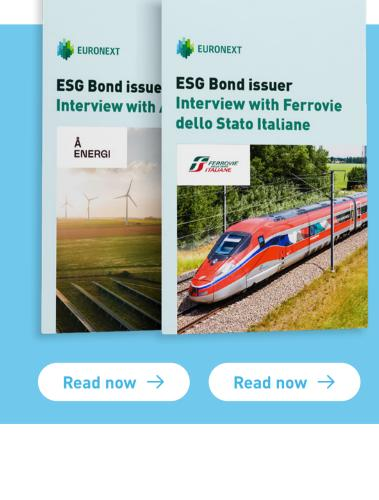
31%

24%


the world-leading venue for sustainable debt instruments. We congratulate our 500+ ESG bond issuers for participating in the transition to a more sustainable and inclusive economy. To be continued...

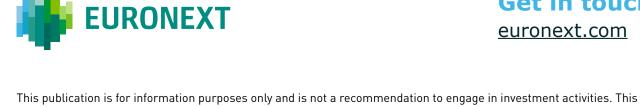
With 2,200 ESG bonds listed on its markets, accounting for €1300bn, Euronext is officially

27%



••• 🗊 <>





euronext.com

publication is provided "as is" without representation or warranty of any kind. Whilst all reasonable care has been taken to ensure the accuracy of the content, Euronext does not guarantee its accuracy or completeness. Euronext will not be held liable for any loss or damages of any nature ensuing from using, trusting or acting on information provided. No information set out or referred to in this publication shall form the basis of any contract. The creation of rights and obligations in respect of financial products that are traded on the exchanges operated by Euronext's subsidiaries shall depend solely on the applicable rules of the market operator. All proprietary rights and interest in or connected with this

permission of Euronext. Euronext refers to Euronext N.V. and its affiliates. Information regarding trademarks and intellectual property rights of

publication shall vest in Euronext. No part of it may be redistributed or reproduced in any form without the prior written